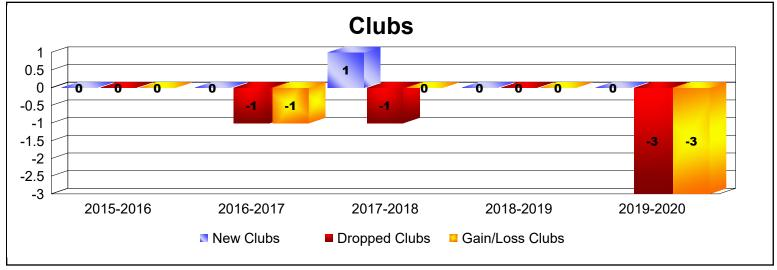
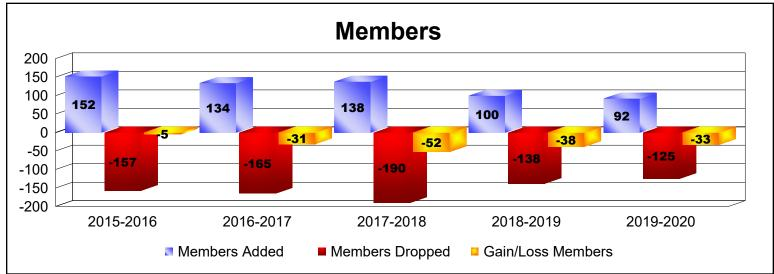
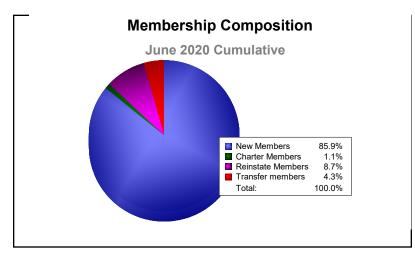
District 11 A2

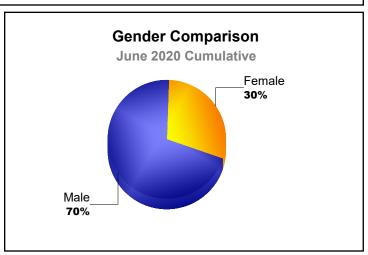
As of June 2020 Cumulative

Year	New Clubs	Dropped Clubs	Gain/ Loss Clubs	New Members	Charter Members	Reinstate Members	Transfer Members	Total Member Added	Total Members Dropped	Gain/ Loss Members
2015-2016	0	0	0	138	1	10	3	152	-157	-5
2016-2017	0	-1	-1	113	0	9	12	134	-165	-31
2017-2018	1	-1	0	84	26	10	18	138	-190	-52
2018-2019	0	0	0	84	2	13	1	100	-138	-38
2019-2020	0	-3	-3	79	1	8	4	92	-125	-33
Average	0	-1	-1	100	6	10	8	123	-155	-32









MBR0065 Page 1 of 1 7/7/2020 3:39:11AM